


Year Two - English

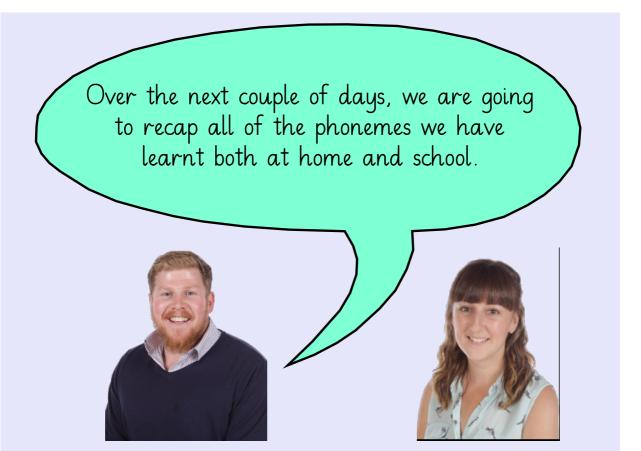
Today your child will have:

- Phonics flashcards video
- Phonics task to complete.
- A handwriting task to complete.
- A RIC task to complete
- An English challenge to complete.
- Optional extra tasks.




Flash card recap

Video link: Phoneme flash card recap I

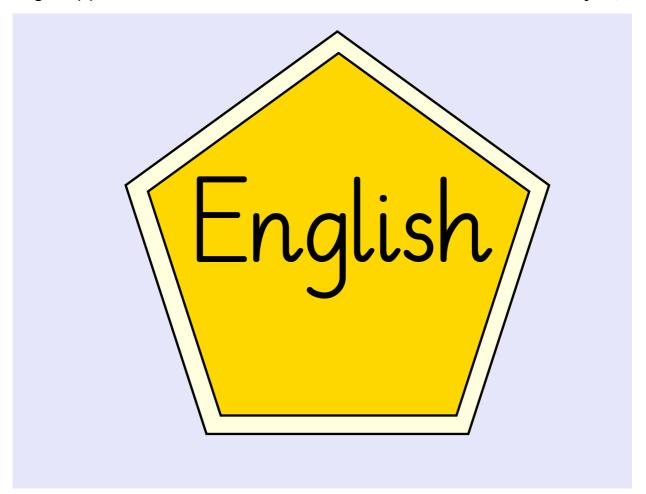



Reading Robot

Follow the link below and this will take you to the reading robot game. Look at the column that says phases and then click phase 5. How many words can you read correctly with the alternative spelling patterns?



https://www.phonicsplay.co.uk/resources/phase/5/reading-robot







<u>LO—I can retrieve basic information to answer simple</u> <u>questions *most* of the time.</u>



LO—I can, in a book I am reading independently, make accurate inferences on the basis of what is said and done *most* of the time.

Cloudy with a chance of Meatballs

How often did the food come in the town of Chewandswallow?



Name two types of food it rained.

What did the sky supply?

What did the wind blow in storms of?



RIC Text (I)


English

Our Learning Objective:

I can segment spoken words into phoneme and represent these by graphemes, spelling many correctly.



Listen to Mrs Hoyle reading the rest of the story.



Teacher video: Cloudy with a chance of meatball story

A menu from the town of Chewandswallow

Break fast

Brief shower of orange juice
Low clouds of sunny-side up eggs followed by toast
Butter and jelly sprinkled down.
Rained milk

Murieu mun

Lunch

Sausages in bread rolls blew is from the Northwest Mustard rained from the clouds
Wind blew in baked beans from the East.
Drizzle of soda

A menu from the town of Chewandswallow

Dinner

Heavy rain of Lamb chops
Occasional sleet shower of ketchup
Hail of peas and baked potato
Wind brought in jelly clumps
Showered lemonade







English Task

In the story, the residents who live in the town of Chewandswallow get their food from the sky.

If you could design your own menu for breakfast, lunch and dinner what would be on there? Remember to link it to weather. Use the previous slides to help you if needed.

File name for task resources

Task

Menu template

File name for task resources

Menu template 2

Optional tasks

Creative task:

Can you draw/paint/ create an image to show one of your menus coming out of the sky.

Online task

2Do on purple mash: Follow the purple mash activity to create a menu.



Spelling Shed

Complete the assignments set for this week.

If you have any questions please email

keystagel@cookridge.leeds.sch.uk

- Day 1 Find Your Partner Word Cards adding -ed.pdf
- Day 1 What am I Adding -er.pdf
- Day 1 Adding -ing.doc
- Day 1 Optional Zog activity.docx